


## **Accurion RSE**

# **Referenced Spectroscopic Ellipsometry Fast Inspection of Thin Films and Surfaces**



### **Accurion RSE**

## Referenced Spectroscopic Ellipsometry: Fast Inspection of Thin Films and Surfaces

The Accurion RSE is a special type of ellipsometer which compares the sample to a reference. This way the ellipsometric difference between sample and reference can be measured. Due to the orientation of the reference none of the optical components needs to be moved or modulated during measurement and the full high-resolution spectrum can be obtained in a single-shot measurement. In this way 200 spectra per second are acquired. The synchronized x-y stage enables acquisition of large-area film thickness maps in a few minutes.

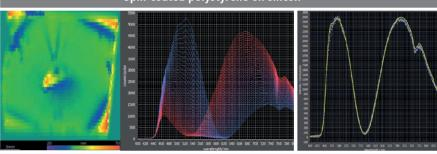


#### Supported by:



on the basis of a decision by the German Bundestag

## Spin-coated polystyrene on silicon

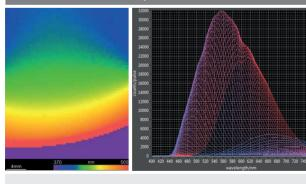


The silicon substrate was coated with polystyrene in a spin-coating-process. The film thickness map was acquired within 1:50 min with the Accurion RSE.

The graph in the lower left shows the spectral variation of the measured signal strength as a function of film thickness (thin to thick from blue to red).

The right graph shows a typical fit of the optical model. The blue points show the spectral raw data, the green curve the fit. Live-fitting is possible due to a LUT-implementation.


#### Film-thickness-map of a SiO2-coated 4''-wafer



Film-thickness-variations of a SiO<sub>2</sub>-coated 4"-wafer. The mean 400 nm-thickness increases up to 500 nm at the edge.

The measured area of 25x35mm using 8800 spectra was mapped within 5:40 min. The second picture shows the spectral variation of the signal strength from low (blue) to high (red) film-thickness.

#### Residues of a physisorbing plastic foil





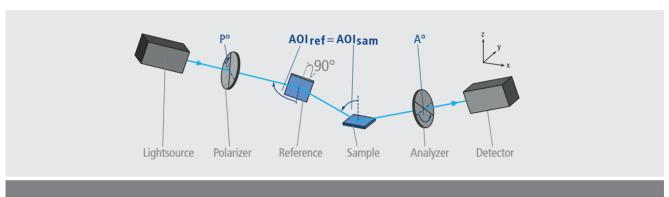
A piece of physisorbing plastic foil as shown on the upper sample was removed from the lower one. The foil should be removable without any residues.

The ellipsometric measurement clearly shows the shape of the removed stripe obviously some invisible residues remained. Problems in deposition processes may occur due to such contaminations.

#### How does it work?

Ellipsometry is a very sensitive optical method which has been used for about a hundred years to derive information about surfaces. It makes use of the fact that the polarization state of light may change when the light beam is reflected from a surface. If the surface is covered by a thin film (or a stack of films), the entire optical system of film & substrate influences the change in polarization. It is therefore possible to deduce information about the film properties, especially the film thickness.

As the reference-compensated system is an ellipsometer, the measured data needs to be fitted to an optical model to obtain optical parameters like the complex refractive index and/or the film thickness. To deal with the high data-rate, a look-up-table-fitting was implemented. Prior to the measurement a look-up-table is calculated. The measured data can then be fitted in real-time and in high resolution.



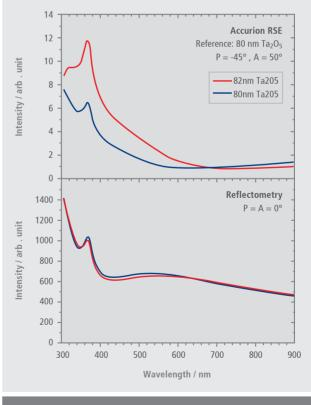
#### Pathway of light of a Referenced Spectroscopic Ellipsometer

## Benefit in Comparison to Reflectometry and Conventional Ellipsometry

The referenced spectroscopic ellipsometer combines the high sensitivity of an ellipsometer with the measurement speed of a reflectometer.

In comparison to a laser ellipsometer it includes the spectroscopic information between 450 and 900 nm. This is important in the event that more than one parameter of the processed layer is variable like for example thickness and optical density.

Basically referenced methods are more sensitive than absolute methods. Therefore, the RSE method is superior to conventional ellipsometry when very thin layers are in focus. The advantage of increased sensitivity to thin films is even more evident when compared to reflectometry.

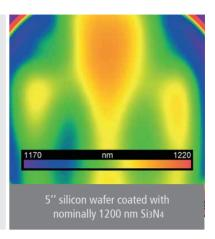


Comparison Referenced Spectroscopic Ellipsometry and Reflectometry

## **Applications**


## **Wafer Inspection**

Fast determination of thickness distribution Live data processing for evaluation of film thicknesses




## **Detection of Contaminants**

High sensitivity Referenced technique




## **Thickness of Ultrathin Films and Interlayers**

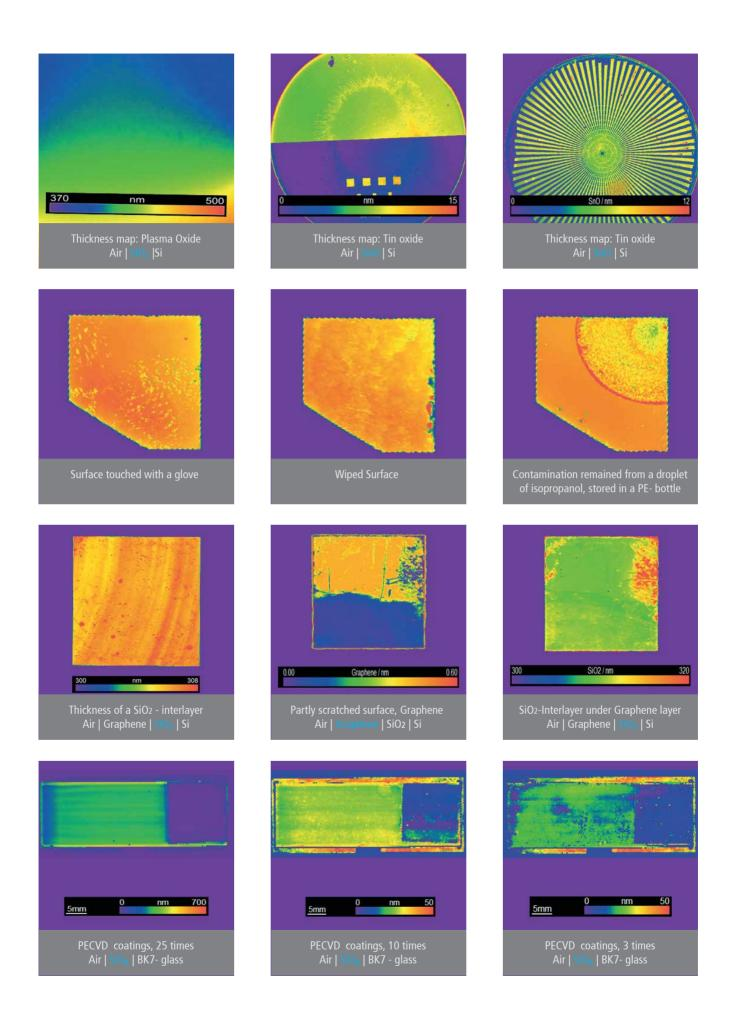
Successful characterization of thinnest layers like monolayers of graphene and independent measurement of interlayers between top layer and substrate



## **Thin Layers on Transparent Substrates**

Thickness and homogeneity of coatings on transparent substrates like glass





## **Software**

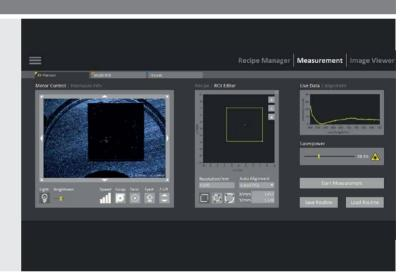
## **Recipe Manager**

- Intuitive layer stack creation
- Auto-optimization of device settings
- Reference manager
- Recipe generation
- Simulation of system response
- Save, load and modify recipes



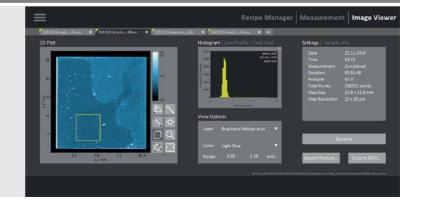
#### Measurement

- Display of overview-camera and live data
- Region of Interest (ROI)-Editor
- Click and drive motor control
- Automatic sample alignment
- Save and load measurement routines
- Multi ROI measurement
- Multi ROI import from CAD-File
- Kinetics measurement (thickness vs. time)
- Rotating Analyzer mode



## **Image Viewer**

- Tab based, compare files easily
- Easy access to spectral data cube
- Histogram, line profile
- Live-evaluation during measurement
- View recipe information and all measurement settings
- Export data to ASCII, PNG, JPG and BMP



Specifications <sup>3</sup>	RSE
Instrument Type	Referenced Spectroscopic Ellipsometer
Angle of Incidence	60°
Spectral Range	450-900 nm, 1.2 nm resolution
Data Rate	200 full spectra per second
Spot Size <sup>1</sup>	Up to 25 x 40 μm microspot (standard: 200 x 50 μm microspot)
Film-Thickness Resolution <sup>2</sup>	Typ. 0.01 nm
Film-Thickness Repeatability <sup>2</sup>	0.01 nm
Roughness Tolerance	Max. 50 nm Ra
Height Tolerance <sup>1</sup>	±50 μm
Working Distance <sup>1</sup>	12.5 mm
Effective Measurement Time	Full 4"-wafer map at 140 μm x 500 μm resolution in 12 min (112.000 spectra), incl. modeling
Light Source	110 mW supercontinuum laser, class 3b, $M^2 = 1.1$
Detector	2048-channel Czerny-Turner spectrometer, 16 bit, 200 Hz
Polarizing Optics	Two high quality Glan-Thompson prisms, motorized
Alignment	Two-axis automatic sample alignment
X-Y-Z-Positioning	Motorized X-Y-Stage with up to 300 mm range, max. 100 mm/s, motorized Z-positioning in instrument head with 40 mm range
Software	Including control and modeling software for easy access to all measurement and model parameters
PC	Ready to use PC running on Microsoft Windows®, pre-installed control and modeling software
Power Supply	100-240 V, 50/60 Hz
Environmental Conditions	Operating temperature range: 15-30 °C   Humidity: 20-80% RH

- 1: Depending on configuration
- 2: Depending on sample
- 3: Specifications are subject to change without prior notice.



#### Park Systems GmbH - Accurion

Park Systems GmbH previously known as Accurion GmbH is a leading provider of high-end, state of the art imaging ellipsometry and active vibration isolation products. Accurion was merged into Park Systems Corporation in 2022 to boost its R&D resources and expand its sales network to better serve its customers.

Park Systems is a world leading manufacturer of nano metrology-microscopy solutions including the atomic force microscopy (AFM), white light interferometry and infrared spectroscopy systems.

It provides complete range of nano metrology and microscopy products for researchers and engineers in the chemistry, materials, physics, life sciences, semiconductor, and data storage industries.

Prior to merger with Park Systems, Accurion was previously known as Nanofilm Technology GmbH, a spin-off from the Max Planck Institute for biophysical chemistry in Goettingen. In 1991, the company began designing the Brewster angle microscope for the characterization of ultrathin films. In 1996, the company's division of active vibration isolation was established. In 2009, Halcyonics GmbH, a specialist in active vibration isolation solutions, merged with Nanofilm Technology GmbH to form Accurion GmbH.

#### **Park Systems Americas**

+1-408-986-1110 (USA) +52-55-7100-2354 (Mexico)

#### **Park Systems Greater China**

+86-10-6254-4360 (China) +886-3-5601189 (Taiwan)

#### **Park Systems Europe**

+49 (0)-621-490896-50 (Germany) +33 (0)-6-07-10-87-36 (France) +44 (0)-115-784-0046 (UK&Ireland)

#### Park Systems SE Asia

+65-6634-7470 (Singapore)

#### Park Systems GmbH - Accurion

+49-551-999600 (Germany)

#### **Park Systems Korea**

+82-31-546-6800 (Republic of Korea)

#### **Park Systems Japan**

+81-3-3219-1001 (Japan)

## **Park Systems India** +91-96869 51464 (India)

Park Systems Corporate Headquarters

To learn more about Park Systems, please visit <a href="mailto:www.parksystems.com">www.parksystems.com</a> or e-mail <a href="mailto:inquiry@parksystems.com">inquiry@parksystems.com</a>

KANC 15F, Gwanggyo-ro 109, Suwon 16229, Korea Tel.+82-31-546-6800

©2023 Park Systems Corp. All rights reserved. All products and features are subject to change.

All brand names and logos are trademarks of their respective companies.

No part of this publication may be reproduced or distributed without the express written permission of Park Systems Corp.

